## HISTORIC AND DESIGN REVIEW COMMISSION

November 03, 2021

HDRC CASE NO: 2021-523 ADDRESS: 221 NEWELL

**LEGAL DESCRIPTION:** NCB 959 BLK LOT 25 THRU 32, S IRR PT OF LOT 33 THRU 39 & 40

**ZONING:** IDZ, RIO-2

CITY COUNCIL DIST.: 1

**APPLICANT:** Thomas Brown/Clayton Korte **OWNER:** RIO PERLA PROPERTIES LP

**TYPE OF WORK:** Exterior alterations, fenestration modifications, terrace installation,

storefront system installation, repair and maintenance, site and paving

modifications

**APPLICATION RECEIVED:** October 01, 2021

**60-DAY REVIEW:** Not applicable due to City Council Emergency Orders

CASE MANAGER: Edward Hall

**REQUEST:** 

The applicant is requesting a Certificate of Appropriateness for approval to:

- 1. Perform rehabilitative scopes of work including roof repair, window and door repair, façade repair and repointing and resealing of exterior masonry.
- 2. Replace any steel windows that are beyond repair with thermally broken aluminum windows.
- 3. Perform façade modifications to the south (Newell) façade by expanding the existing loading dock, replacing the existing overhead rolling doors, low wall and steel windows with new overhead doors and a new aluminum storefront system, and create a larger entry vestibule.
- 4. Perform façade modifications to the east (Karnes) façade by creating several new entrances, replace an existing window with a new entry into a raised dining terrace, the installation of various raised terraces and a new canopied terrace.
- 5. Perform façade modifications to the northeast corner façade by removing the façade to create an open air entrance with a recessed glass storefront system.
- 6. Perform modifications to the west (alley) façade by adding a patio terrace with breeze block guardrails, screen walls, and service ramp.
- 7. Perform various streetscape enhancements to Karnes Street including the installation of brick paving to replace the existing asphalt paving.

#### APPLICABLE CITATIONS:

Historic Design Guidelines, Chapter 2, Guidelines for Exterior Maintenance and Alterations

### 10. Commercial Facades

#### A. MAINTENANCE (PRESERVATION)

*i. Character-defining features*—Preserve character defining features such as cornice molding, upper-story windows, transoms, display windows, kickplates, entryways, tiled paving at entryways, parapet walls, bulkheads, and other features that contribute to the character of the building.

ii. Windows and doors—Use clear glass in display windows. See Guidelines for Architectural Features: Doors, Windows, and Screens for additional guidance.

iii. Missing features—Replace missing features in-kind based on evidence such as photographs, or match the style of the building and the period in which it was designed.

*iv. Materials*—Use in-kind materials or materials appropriate to the time period of the original commercial facade when making repairs.

### B. ALTERATIONS (REHABILITATION, RESTORATION, AND RECONSTRUCTION)

i. New features—Do not introduce new facade elements that alter or destroy the historic building character, such as adding inappropriate materials; altering the size or shape of windows, doors, bulkheads, and transom openings; or altering the façade from commercial to residential. Alterations should not disrupt the rhythm of the commercial block. ii. Historical commercial facades—Return non-historic facades to the original design based on photographic evidence. Keep in mind that some non-original facades may have gained historic importance and should be retained. When evidence is not available, ensure the scale, design, materials, color, and texture is compatible with the historic building. Consider the features of the design holistically so as to not include elements from multiple buildings and styles.

#### **FINDINGS:**

- a. The one-story structure located at 221 Newell was constructed in 1948 as a warehouse and office building and is commonly known as the Samuel's Glass Building. The structure was design by Bartlett Cocke. The structure features existing modifications including a roof extension and modifications to the alley loading dock. At this time the structure is not a locally designated landmark; however, the applicant has submitted an application for historic designation. Designation of this structure as a locally designated landmark would make it eligible for local historic tax incentives.
- b. REHABILITATIVE WORK The applicant has proposed rehabilitative scopes of work including roof repair, window and door repair, façade repair and repointing and resealing of exterior masonry. Additionally, the applicant has proposed to replace any existing steel windows that are damaged beyond repair with thermally broken aluminum windows. Staff finds the proposed rehabilitative scopes of work to be appropriate. If existing steel windows are found to be beyond repair, product specifications of the replacement aluminum windows are to be submitted to OHP staff for review and approval. Window profiles, installation depths and colors are to match the original.
- c. FAÇADE MODIFICATIONS (South, Newell Façade) The applicant has proposed to perform façade modifications to the south (Newell) façade by expanding the existing loading dock, replacing the existing overhead rolling doors, low wall and steel windows with new overhead doors and a new aluminum storefront system, and create a larger entry vestibule. The Guidelines for Exterior Maintenance and Alterations 10.B.i. notes that new façade elements that alter or destroy the historic building character of a structure should not be introduced. Generally, staff finds that the proposed modifications are consistent with Guidelines as they maintain the industrial nature of the structure. Additionally, staff finds that all removed façade materials shall be salvaged for reuse.
- d. FAÇADE MODIFICATIONS (East, Karnes Façade) The applicant has proposed to perform façade modifications to the east (Karnes) façade by creating several new entrances, replace an existing window with a new entry into a raised dining terrace, the installation of various raised terraces and a new canopied terrace. The existing east façade features three overhead rolling doors and industrially sized steel windows. The Guidelines for Exterior Maintenance and Alterations 10.B.i. notes that new façade elements that alter or destroy the historic building character of a structure should not be introduced. Staff finds the proposed modifications to the east façade generally maintain the existing profile and form of the original façade, while incorporating new elements. Staff finds the proposed modifications to be appropriate and consistent with the Guidelines. Additionally, staff finds that all removed façade materials shall be salvaged for reuse.
- e. FAÇADE MODIFICATIONS (Northeast Corner) The applicant has proposed to perform façade modifications to the northeast corner of the structure by removing the façade to create an open air entrance with a recessed glass storefront system. This modifications would result in the removal of an existing overhead rolling door opening, one window and existing masonry façade materials. While the proposed modifications would result in original elements being removed, the location of the proposed modifications is in a non-prominent location on the structure and do not impact a primary façade. Staff finds that all removed façade materials shall be salvaged for reuse.
- f. FAÇADE MODIFICATIONS (West, Alley Façade) The applicant has proposed to perform façade modifications to the west, alley façade by adding a patio terrace with breeze block guardrails, screen walls, and service ramp. Staff finds the proposed modifications to be appropriate as existing architectural features will be minimally impacted. Staff finds that any removed façade materials shall be salvaged for reuse.
- g. STREET SCAPE (Karnes) The applicant has proposed to perform various street scape modifications to Karnes Street including the installation of brick paving to replace the existing asphalt paving. Staff finds the proposed improvements to be appropriate; however, detailed landscaping plans should be submitted to OHP staff for review and approval.

#### **RECOMMENDATION:**

- 1. Staff recommends approval of item #1, rehabilitative scopes of work with the following stipulations:
  - i. That if existing steel windows are found to be beyond repair, product specifications of the replacement aluminum windows are to be submitted to OHP staff for review and approval. Window profiles, installation depths and colors are to match the original.
- 2. Staff recommends approval of item #2, façade modifications to the south façade based on finding c with the following stipulations:
  - i. That all removed façade materials shall be salvaged for reuse.
  - ii. That detailed product specifications for the proposed storefront system are submitted to OHP staff for review and approval.
- 3. Staff recommends approval of item #3, façade modifications to the east façade based on finding d with the following stipulations:
  - i. That all removed façade materials shall be salvaged for reuse.
  - ii. That detailed product specifications for the proposed storefront system are submitted to OHP staff for review and approval.
- 4. Staff recommends approval of item #4, façade modifications to the northeast corner based on finding e with the following stipulations:
  - i. That all removed façade materials shall be salvaged for reuse.
  - ii. That detailed product specifications for the proposed storefront system are submitted to OHP staff for review and approval.
- 5. Staff recommends approval of item #5, façade modifications to the west façade based on finding f with the following stipulation:
  - i. That all removed façade materials shall be salvaged for reuse.
- 6. Staff recommends approval of item #6, street scape modifications to Karnes Street with the following stipulation:
  - i. That detailed landscaping and site paving plans be submitted to OHP staff for review and approval.

# City of San Antonio One Stop



October 29, 2021

CoSA Addresses


€)

Pre-K Sites

**BCAD Parcels** 

Community Service Centers

CoSA Parcels





Edward Hall, Senior Historic Preservation Specialist Office of Historic Preservation 1901 South Alamo San Antonio, TX 78204

Via email: edward.hall@sanantonio.gov

#### MARKET AT PEARL

The Samuel's Glass Building, 221 Newell Avenue, San Antonio, Texas 78215

#### Project Narrative

The existing building was originally constructed in 1948 as a warehouse and office building for the Samuel's Glass Company designed by Bartlett Cocke with structural engineer services completed by W.E. Simpson. A roof extension and modification to the alley loading dock was completed at an unknown time. The building was continuously used up until 2017 when the Samuel's Glass Company relocated. The building is currently used for storage and support of the neighboring Pearl campus. The existing warehouse and office space is currently planned to be re-purposed for a market, restaurants, and offices and storage for Pearl Operations.

#### Repairs & Exterior Modifications

The project team has acknowledged and recognized the building is historic. Care will be taken during the renovation and restoration of the building. Modifications to the existing warehouse's exterior are planned to be minimal and respectful to the building's original design. The roof along with exterior windows and doors are to be restored. The exterior façade will be restored and repaired to provide a water tight system. This will include repointing and sealing existing clay tile masonry found at the exterior.

While no additions to the building is proposed, the western portion of the building's primary façade along Newell Avenue will be modified to increase the size of the existing loading dock. Overhead doors added to the elevation will match the existing proportions but updated to aluminum profiles. The existing entry will be revised to create a larger vestibule though the existing storefront will remain.

Along Karnes Street the design team is proposing several new entrances to the building. At the existing material transition from the primary façade's face brick to D'Hannis clay tile along Karnes, a new tenant entry is planned with stairs and an entry canopy. The overhead coiling doors at the existing loading dock will remain and the dock behind those doors will be converted into a raised courtyard with a finish floor that matches the existing building. New windows and precast concrete sills to match the adjacent existing windows are planned at the ends of the existing light monitors along Karnes. An existing window and sill will be replaced with a new entry to a raised dining terrace for a future tenant. Existing utilities will be removed and relocated along this elevation.

The façade at the corner of Karnes and the service alley will be removed to create more frontage for the market entry and a covered entry terrace for the market. The existing structure will remain and a new recessed glazed storefront will create more

CLAYTONKORTE.COM

visibility between the Karnes Street and the market's entry. Bricks will be salvaged and stored to replace any damaged materials beyond repair elsewhere on the project.

A roof extension in the alley is planned to be repaired as necessary and a patio terrace will be added at the service alley for one of the restaurant spaces. Guardrails will be clay breeze block. Screen walls to conceal a back of house ramp and employee break terrace will be constructed of D'Hannis clay tile.

Historically accurate thermally broken aluminum windows will replace existing windows beyond repair on the exterior. An aluminum storefront system utilizing applied muntins and corresponding spacer bars within the IGU are planned for new exterior glazing at new entries.

Improvements to the streetscape are planned to make the building's frontage more pedestrian friendly on all frontages. Proposed terraces along Karnes and the service alley paired with an extensive planting plan will activate these elevations.



NEWELL AVENUE ELEVATION









SERVICE ALLEY ELEVATION
















CORNER OF NEWELL AVENUE AND KARNES STREET

PRELIMINARY - NOT FOR CONSTRUCTION | OCTOBER 1, 2021





SAMUELS GLASS BUILDING - EXISTING CONDITIONS PHOTOS

PRELIMINARY - NOT FOR CONSTRUCTION | OCTOBER 1, 2021











RENDERED ELEVATION - SERVICE ALLEY



BIRD'S EYE VIEW OF THE SAMUELS GLASS BUILDING



KARNES STREET APPROACH






ALUMINUM STOREFRONT
Kawneer 451 or Similiar
Center glazed w/ applied muntins to match

to match layout on elevations.

finish and dark bronze divider bars within IGU



IGU
Solarban 60 with Acuity
Clear, low iron glass with low-e coating.



WELDED WIRE MESH
Guardrail Infill with Steel Angle Frame
Painted.



STEEL PROFILE

Angle, Level 1 Detail Make Model

Painted.



TERRACOTA BREEZE BLOCKS
D'Hanis or Similar
Size and pattern TBD.



GLAZED OVERHEAD DOOR

Overhead Door Company 521 Series

Dark bronze with clear glass, spandrel, and translucent glass as noted on elevations.



STUCCO Color, finish TBD



**Benjamin Moore**To be applied at steel profiles and guardrails.



BOARD FORM CONCRETE
Level 1 Detail Make Model
Used at planters and terraces.



# **SAMUELS GLASS BUILDING**

221 NEWELL AVENUE SAN ANTONIO, TEXAS 78215



NEWELL AVENUE

NEWELL AVE

 $\bigoplus_{PROJECT} \bigoplus_{TRUE \atop NORTH} \underbrace{1 \underbrace{DEMOLITION\,SITE\,PLAN}_{T=20^{\circ}0^{\circ}}}$ 

D1.00 DEMOLITION SITE PLAN

SAMUELS GLASS BUILDING 221 NEWELLAVENUE SAN ANTONIO, TEXAS 78215

| 10/1/202111:53:44 AM

# CLAYTON KORTE

#### SELECTIVE DEMO GENERAL NOTES

- THE INTENT OF THE DEMOLITION PLAN IS TO REMOVE ALL ITEMS NOT REQUIRED FOR THE FINISHED PROJECT, OR THAT'S IN CONFLICT WITH INEW CONSTITUCTION. THE CONTINUCTOR SHALL REMOVE RELOCATE ALL SUCH TIEMS, AS REQUIRED FOR CONSTITUCTION. DOCUMENTAL ALBESTO DE SISTELETURE OF SECURITION OF DEPOSIT OF DEPOSIT OF CONSTITUCTION. TO SHALL REMOVE PROJECT OF SECURITION OF THE PROFIT OF SHALL REMOVE THE OFFICE AND THE RESERVE AND MEASURED DRAWNOS.
- . THE DEMOLITION STAGE IS CRITICAL TO THE SUCCESS OF THIS PROJECT AND MUST BE CONSIDERED A STA DISCOVERY. EXTREME CARE MUST BE TAKEN, ESPECIALLY IN AREAS OF QUESTION TO NOT DESTROY ORIC MATERIALS, RECKIESS DESTRUCTION OF SELVIAGEAINE, RE-USEABLE ORIGINAL MATERIALS MEDIAL MATERIALS MEDIAL SELECTION OF SELVIAGEAINE OF SELECTION OF
- ALL DISTING COMPONENTS TO REMAIN ARE TO BE PROTECTED DURING DEMOLITION AND CONSTRUCTION
  THE CENERAL CONTRACTOR (G.C.). ANY DAMAGED MATERIAL IS TO BE REPAIRED, REPLACED OR REBUILT IN
  MANNER ACCEPTABLE TO THE COWNER & RACHIEET.
  - COORDINATE SUPPORT FOR NEW FLOOR OPENINGS WITH STRUCTURAL DRAWINGS, WHERE APPLICABLE INSTALL NEW STRUCTURAL MEMBERS (OR ADEQUATE SHORING) REACING REFORE CUITING OPENINGS
  - ALL EXISTING CONCRETE STRUCTURE TO REMAIN, UNLESS OTHERWISE NOTE
  - REFERENCE MECHANICAL, ELECTRICAL AND PLUMBING DRAWINGS FOR DEMOLITION WORK ASSOCIATED WITH NEW SYSTEMS CONSTRUCTION AND FOR THE EXTENT OF EXISTING SYSTEMS TO BE REMOVED.
- 7. ALL ITEMS NOTED REMOVED / RETAIN FOR FUTURE USE SHALL BE PHOTOGRAPHED, CATALOGED AND STORED
- SPECIAL NOTE CONCERNIC HAZARDOUS MATERIALS: THE WORK INDICATED HEREIN AND IN RELATED SPECIFICATIONS (INCLUDING REQUIRED DEBOLITION WORK) DOES NOT ADDRESS THE PRESENCE OF HAZARDOUS MATERIALS. THE ARCHITECT IS NOT INVOLVED IN THE REMOVAL, TREATMENT OR IDENTIFICATION OF ASSISTSOS OR ANY OTHER HAZARDOUS MATERIAL IN NAY WAY.
- 9. PATCH, REPAIR, AND PREPARE ALL SURFACES AS REQUIRED TO ACCOMMODATE FINISHES INDICATE
- GENERAL CONTRACTOR TO VERIFY LOCATION OF ALL EXISTING PROPERTY UTILITIES PRIOR TO PERORMIN ANY WORK, AND GENERAL CONTRACTOR SHALL TAKE ALL NECESSARY PRECAUTIONS WITH EXISTING UTILI DIRECT DESIGN IN THE ACCUST BUILDING BRASES.
- CONTRACTOR TO REMOVE ALL VISIBLE GRAFFITI FROM BUILDING DURING DEMOLITION PHASE. CONFI REMOVAL METHOD WITH ARCHITECT PRIOR TO PROCEEDING, RE: SPEC 03 01 30.51
- 12. ALL EXISTING COMPONENTS TO REMAIN ARE TO BE PROTECTED DURING DEMOLITION AND CONSTRUCTION I THE CENERAL CONTRACTOR (OC). ANY DAMAGED MATERIAL IS TO BE REPAIRED, REPLACED OR REBUILT IN A MANNER ACCEPTABLE TO THE OWNER AND ARCHITECT.
- SALVAGE ALL DOORS, HARDWARE, FIXTURES, TRIM, & ALL ITEMS NOTED ON DEMOLITION PLAN TO BE REMOVED. REVIEW WITH ARCHITECT & OWNER TO DETERMINE ITEMS FOR REUSE.
- REMOVE ROTTED WOOD WHEN ENCOUNTERED. DOCUMENT EXISTING CONDITION FOR REPLACEME REVIEW SCOPE WITH OWNER AND ARCHITECT PRIOR TO REMOVAL.
- IS. EXISTING WALLS AND STRUCTURE ARE NOT NECESSARILY SHOWN IN THEIR ENTIRETY OR ABSOLUTELY CORRECT LOCATION. CONTRACTOR TO VERIFY EXISTING CONDITIONS PRIOR TO BIDDING, ANY DISCREPANCIES TO BE BROUGHT TO THE ATTENTION OF THE ARCHITECT FOR DIRECTION AND OR CLAREFICATION.
- POTABLE WATER AND ELECTRICITY WILL BE PROVIDED BY THE GC AS NEEDED FOR DEMOLITIC CONSTRUCTION PHASES
- ITEMS NOTED TO BE SAVED OR SALVAGED FOR REUSE ARE TO BE STORED OFF SITE IN GC COORDINATE. STORAGE FACILITY FOR REUSE BY THE OWNER OR GENERAL CONTRACTOR AT THIS STELLAL TIEMS NOT DEMONSIPERATING OR BUT THE LIFE SHALL BE DEMONSIVED READER OF THE AREA OF THE REMOVED AT THE PROPERTY OF THE PR
- 18. THE CONTRACTOR IS RESPONSIBLE FOR ALL NECESSARY DEMOLITION OF THE BUILDING SYSTEMS, AND
- 99. ALL DIMENSIONS AND CONDITIONS ABUTTING THE EBSTING CONSTRUCTION ARE APPROXIMATE ALL SUC CONDITIONS SHALL BE FIELD VERRIFED BEFORE PROCESSION WITH HE WORK THE CORRECTOR SHALL BRING ANY DEGREPACIES TO THE ATTRITION OF THE ARCHITECT, OPENING SZES MOTED ON THE DEMOLITION DRAWNIGS ARE TO BE COORDINATED WITH THE ARCHITECTURAL, STRUCTURAL, AND MEP DRAWNIGS, PROOF TO CUTTING OPENINGS.

#### DEMOLITION LEGEND

EXISTING CONSTRUCTION TO REMAIN

AREA OF CONSTRUCTION TO BE REMOVED

EXISTING CONSTRUCTION TO BE REMOVED

NOT FOR CONSTRUCTION

This drawing was prepared under
the supervision of Paul Clayton. It
is not to be used for regulatory
approval, permitting, or

approval, permitting, or construction purposes.

ROJECT NUMBER 210

HDRC COA SUBMITTAL

SAMUELS GLASS BUILDING
2231 NEWELL AVENUE SAN ANTONIO, TEXAS 78215

D1.10
SELECTIVE DEMO
FLOOR PLAN

| 10/1/202111:53:46 AM

#### SELECTIVE DEMO GENERAL NOTES

THE INTENT OF THE DEMOLITION PLANTS TO REMOVE ALL TERM NOT REQUIRED FOR THE FINISHED PROJECT
OR THAT IS INCORPLECT WITH NEW CONSTRUCTION. THE CONTRACTOR SHALL REMOVE RELOCATE ALL SUCRETION
THEMS AS REQUIRED FOR CONTRICTION. DOCUMENT ALL MEANS TO BE SELECTIVE PROGRAMMENT PROMISED FOR THE SELECTION DECIMENTATION TO THE SELECTION OF THE SELECTION AND MAJURED DRAWNINGS.
DOCUMENTATION TO BE CLEARLY MERED AND DELIVERED TO ACHITECT AND THE SELECTION.

THE SELECTION OF THE SELECTI

THE DEMOLITION STAGE IS CRITICAL TO THE SUCCESS OF THIS PROJECT AND MUST BE CONSIDERED A STAC DISCOVERY, EXTREME CASE MUST BE TAKEN, ESPECIALLY IN ABEAS OF QUESTION TO NOT DESTROY ORGI MATERIALS, RECKLESS DESTRUCTION OF SALVAGEABLE, RE-USSBALE ORIGINAL MATERIALS WILL NOT BE ALLOWED AND GC WILL BE RESPONSIBLE FOR REFRACEMENT OF DAMAGED MATERIALS.

ALL EXSTING COMPONENTS TO REMAIN ARE TO BE PROTECTED DURING DEMOLITION AND CONSTRUCTION
THE GENERAL CONTRACTOR (G.C.). ANY DAMAGED MATERIAL IS TO BE REPAIRED, REPLACED OR REBUILT IN,
MANNER ACCEPTURE. TO THE OWNER & ARCHITECT.

COORDINATE SUPPORT FOR NEW FLOOR OPENINGS WITH STRUCTURAL DRAWINGS. WHERE APPLICABLINSTALL NEW STRUCTURAL MEMBERS (OR ADEQUATE SHORING/ BRACING) BEFORE CUTTING OPENINGS

5. ALL EXISTING CONCRETE STRUCTURE TO REMAIN, UNLESS OTHERWISE NOTED.

REFERENCE MECHANICAL, ELECTRICAL AND PLUMBING DRAWINGS FOR DEMOLITION WORK ASSO WITH NEW SYSTEMS CONSTRUCTION AND FOR THE EXTENT OF EXISTING SYSTEMS TO BE REMOVED.

7. ALL ITEMS NOTED REMOVED / RETAIN FOR FUTURE USE SHALL BE PHOTOGRAPHED. CATA

8. SPECIAL NOTE CONCERNICH HAZARDOUS MATERIALS. THE WORK INDICATED HEREIN AND IN RELATED SPECIFICATIONS INCLUDING BEQUIRED DEMOLTION WORK; DOES NOT ADDRESS THE RRESENCE OF HAZARDOUS MATERIALS. THE ARCHITECT IS NOT INVOLVED IN THE REMOVAL, TREATMENT OR IDENTIF OF ASSESSOS OR ANY OTHER HAZARDOUS MATERIAL IS NAY WAY.

GENERAL CONTRACTOR TO VERIFY LOCATION OF ALL EXISTING PROPERTY UTILITIES PRIOR TO ANY WORK, AND GENERAL CONTRACTOR SHALL TAKE ALL NECESSARY PRECAUTIONS WITH E DURING DEMOLITION & CONSTRUCTION PHASES.

ALL EXISTING COMPONENTS TO REMAIN ARE TO BE PROTECTED DURING IT
THE GENERAL CONTRACTOR (GC). ANY DAMAGED MATERIAL IS TO BE REP.
MAINER ACCEPTABLE TO THE OWNER AND ARCHITECT.

13. SALVAGE ALL DOORS, HARDWARE, FIXTURES, TRIM, & ALL ITEMS NOTED ON DEMOL REMOVED. REVIEW WITH ARCHITECT & OWNER TO DETERMINE ITEMS FOR REUSE.

15. EXISTING WALLS AND STRUCTURE ARE NOT NECESSARILY SHOWN IN THEIR ENTIRETY OR ABSOLUTE
CORRECT LOCATION, CONTRACTOR TO VERIFY EXISTING CONDITIONS PRIOR TO BIDDING, ANY
DISCREPANCIES TO BE BROUGHT TO THE ATTENTION OF THE ARCHITECT FOR DIRECTION AND OR
CLARIFICATION.

16. POTABLE WATER AND ELECTRICITY WILL BE PROVIDED BY THE GC AS NEEDED FOR DEMOLITION 8

17. ITEMS NOTED TO BE SAVED OR SALVAGED FOR REUSE ARE TO BE STORED OFF SITE IN GC COORDINATED STORAGE FACILITY FOR REUSE BY THE OWNER OR GENERAL CONTRACTOR AT THIS SITE. ALL ITEMS NOTE REMOVEMENTAIN FOR PUTINE USE SHALL BE PHOTOGRAPHED IN PLACE. ELERTY LABELED AND STORED.

18. THE CONTRACTOR IS RESPONSIBLE FOR ALL NECESSARY DEMOLITION OF THE BUILDING SYSTEMS, AND PATCHING OR REPAIR OF EXISTING BUILDING FINISHES/SITE FEATURES AFFECTED BY NEW CONSTRUCTION

19. ALL DIMENSIONS AND CONDITIONS ABUTTING THE EXISTING CONSTRUCTION ARE APPROXIMATE, ALL SUCH CONDITIONS SHALL BE FIELD VERRED BEFORE PROFECTION WITH THE WORK THE CONTRACTOR SHALL BRING AND POSCEPRANCES TO THE ATTRITION OF THE ARTHER! OF DEPAYS EXPOSTED ON THE DEMOLITION DRAWNISCARE TO BE COORDINATED WITH THE ARCHITECTURAL, STRUCTURAL, AND MEP DRAWNISCARE FOR COUTTING OPPORT.

#### DEMOLITION LEGEND

EXISTING CONSTRUCTION TO REMAIN AREA OF CONSTRUCTION TO BE REMOVED E = = = 3 EXISTING CONSTRUCTION TO BE REMOVED

CLAYTON KORTE

PRELIMINARY NOT FOR CONSTRUCTION This drawing was prepared under the supervision of Paul Clayton. It is not to be used for regulatory

approval, permitting, or

HDRC COA

SUBMITTAL

**GLASS BUILDING** SAMUELS

D1.12 SELECTIVE DEMO ROOF PLAN

EXISTING EXTERIOR ELEVATION - NEWELL AVE.



EXISTING EXTERIOR ELEVATION - ALLEY SIDE



EXISTING EXTERIOR ELEVATION - NORTH



EXISTING EXTERIOR ELEVATION - KARNES ST.


4 NEWELL DEMOLITION ELEVATION - SOUTH

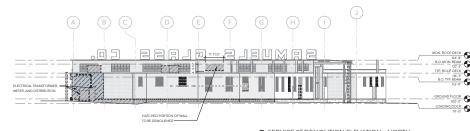
DEMOLITION LEGEND

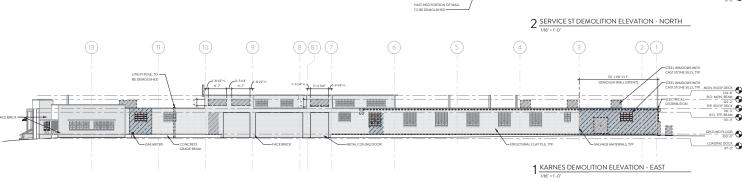
EXISTING CONSTRUCTION TO REMAIN

AREA OF CONSTRUCTION TO BE REMOVED

EXISTING CONSTRUCTION TO BE REMOVED







SAMUELS GLASS BUILDING 221 NEWELLAVENUE SAN ANTONIO, TEXAS 78215

D2.10
DEMOLITION EXTERIOR
ELEVATIONS

| 10/1/202112:00:01 PM

CLAYTON KORTE

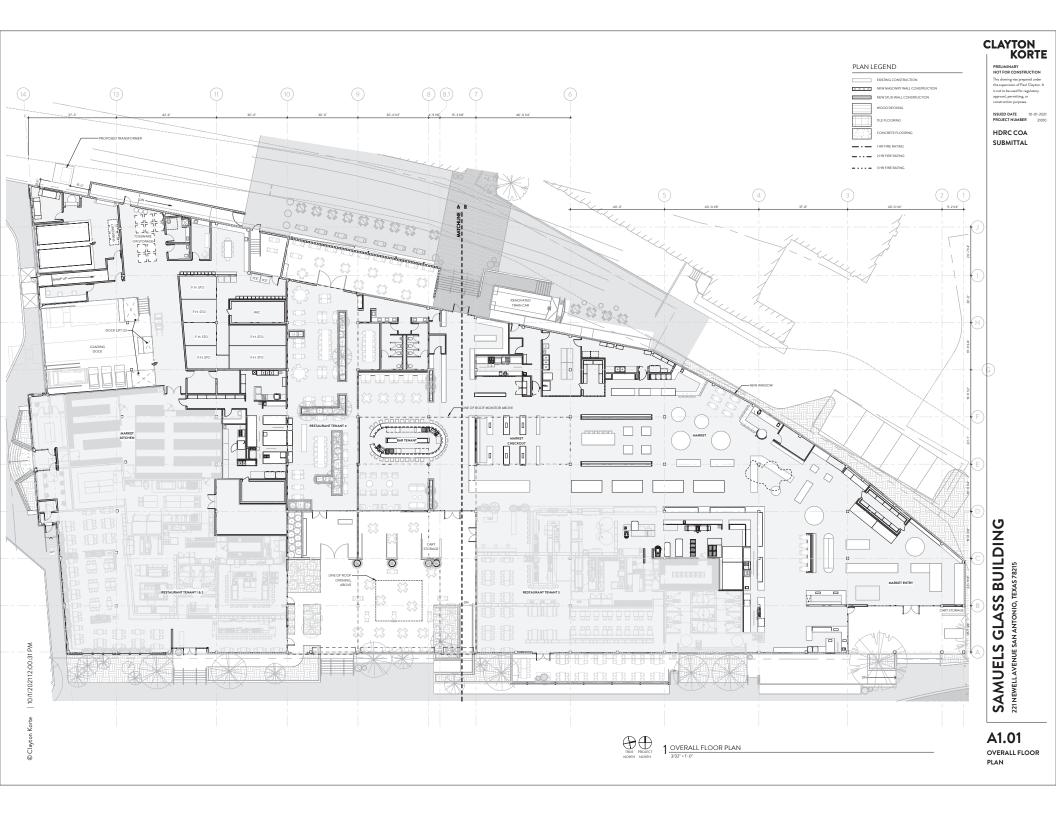
PRELIMINARY NOT FOR CONSTRUCTION This drawing was prepared under the supervision of Paul Clayton. It is not to be used for regulatory approval, permitting, or construction purposes.

ISSUED DATE 10-01-203 PROJECT NUMBER 2101

HDRC COA SUBMITTAL

SAMUELS GLASS BUILDING
221 NEWELL EVENUE SAN ANTONIO, TEXAS 78215

A1.00 SITE PLAN - CORE & SHELL



PRELIMINARY NOT FOR CONSTRUCTION This drawing was prepared under the supervision of Paul Clayton. It is not to be used for regulatory approval, permitting, or construction purposes.

> SUED DATE 10-01-2 ROJECT NUMBER 210

HDRC COA SUBMITTAL

SAMUELS GLASS BUILDING 221 NEWELLAVENUE SAN ANTONIO, TEXAS 78215

A1.11 FLOOR PLAN A

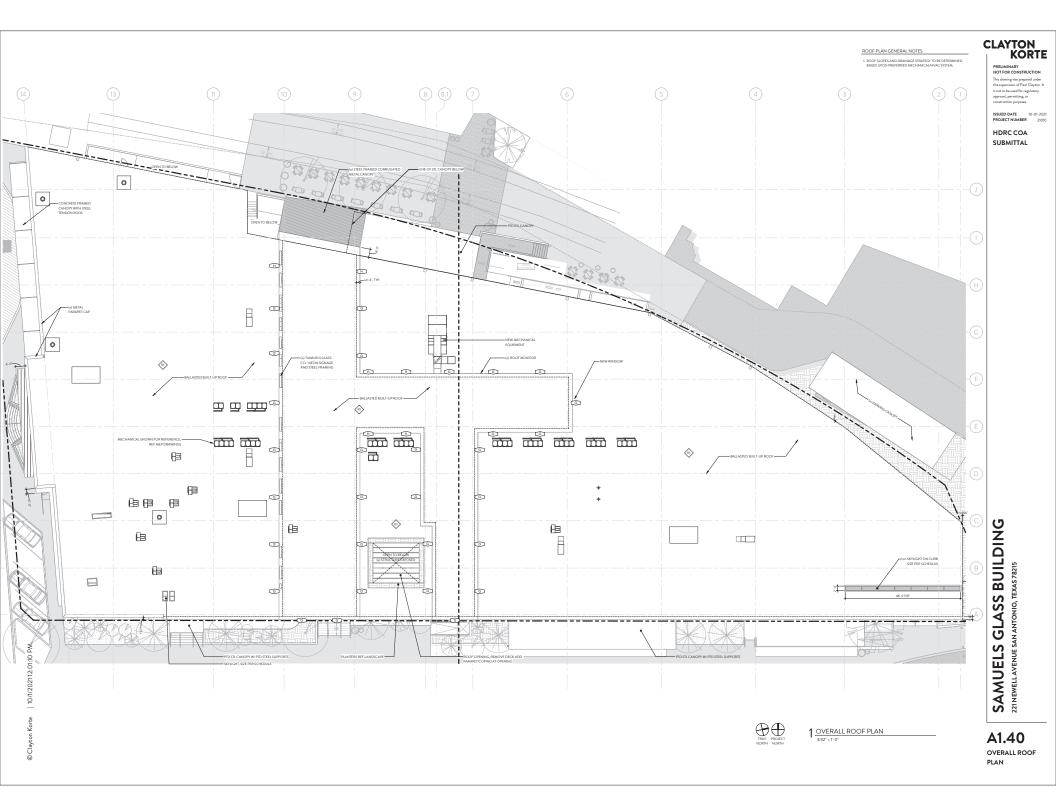
PRELIMINARY
NOT FOR CONSTRUCTION
This drawing was prepared under
the supervision of Paul Clayton, It
is not to be used for regulatory
approval, permitting, or
construction purposes.

SSUED DATE 10-01-20 ROJECT NUMBER 210

HDRC COA SUBMITTAL

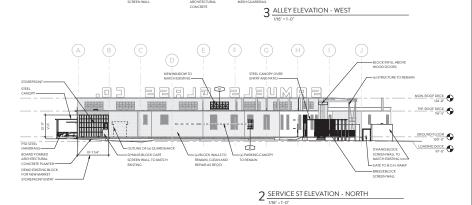
SAMUELS GLASS BUILDING
221 NEWELLAVENUE SAN ANTONIO, TEXAS 78215

A1.12
FLOOR PLAN B



OADING DOCK 97-0\*

TYP. ROOF DECK



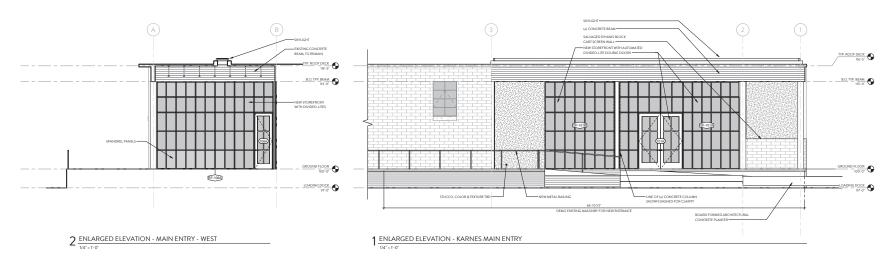
1 KARNES ELEVATION - EAST

| 10/1/202112:01:24 PM

A2.00 EXTERIOR **ELEVATIONS** 

SAMUELS GLASS BUILDING 221 NEWELL AVENUE SAN ANTONIO, TEXAS 78215

 $3\frac{\text{ENLARGED ELEVATION - RESTAURANT ENTRANCE}}{_{1/4" \approx 1" = 0"}}$ 



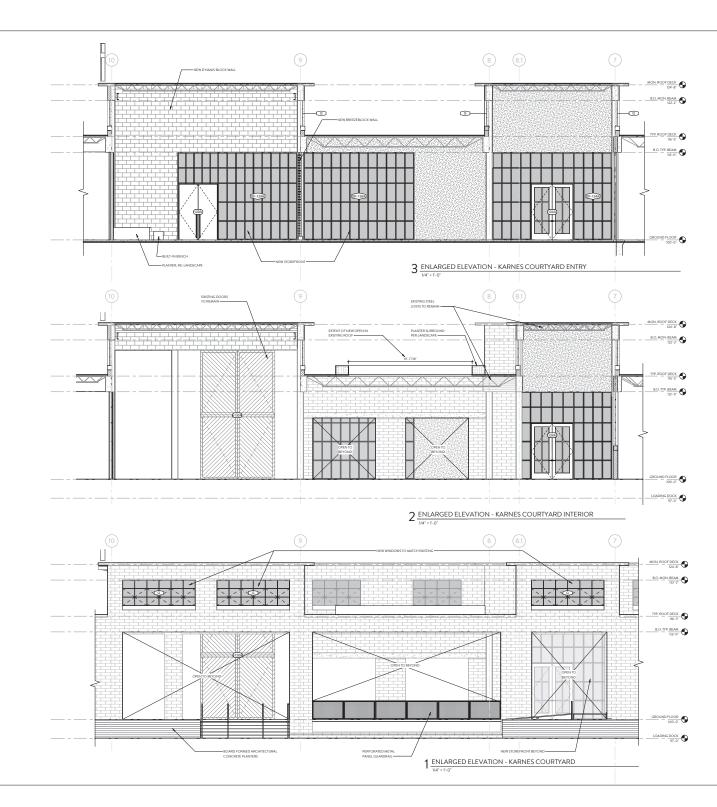
SAMUELS GLASS BUILDING 221 NEWELL AVENUE SAN ANTONIO, TEXAS 78215

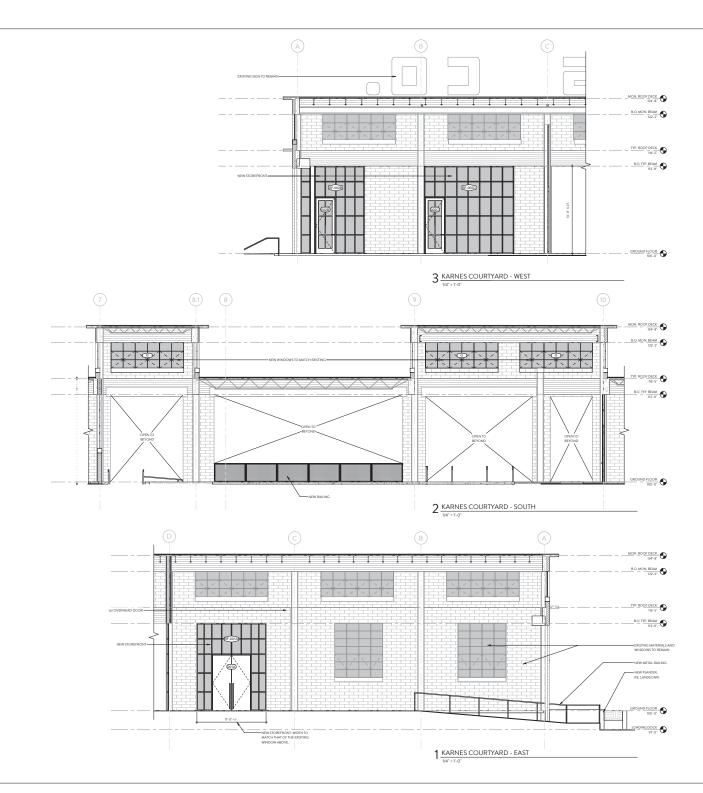
CLAYTON KORTE PRELIMINARY NOT FOR CONSTRUCTION This drawing was prepared under the supervision of Paul Clayton. It is not to be used for regulatory approval, permitting, or construction purposes.

> HDRC COA SUBMITTAL



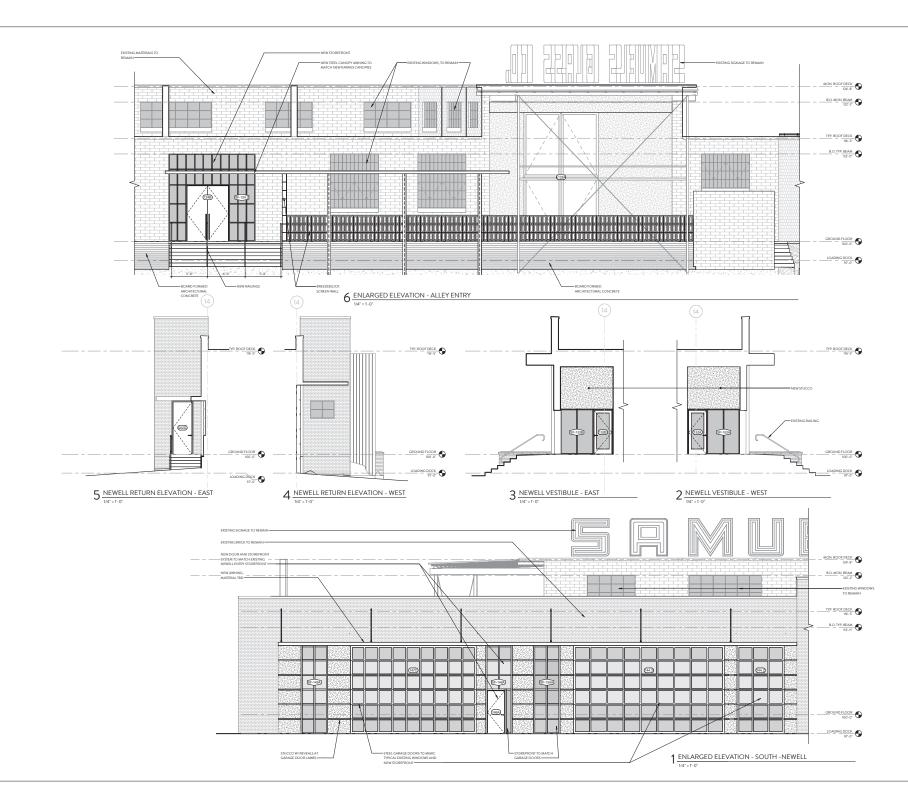
A2.11 ENLARGED EXTERIOR **ELEVATIONS** 





| 10/1/202112:01:35 PM





| 10/1/202112:01:43 PM